

IRENA's Power Generation Cost Analysis and Support for Renewables









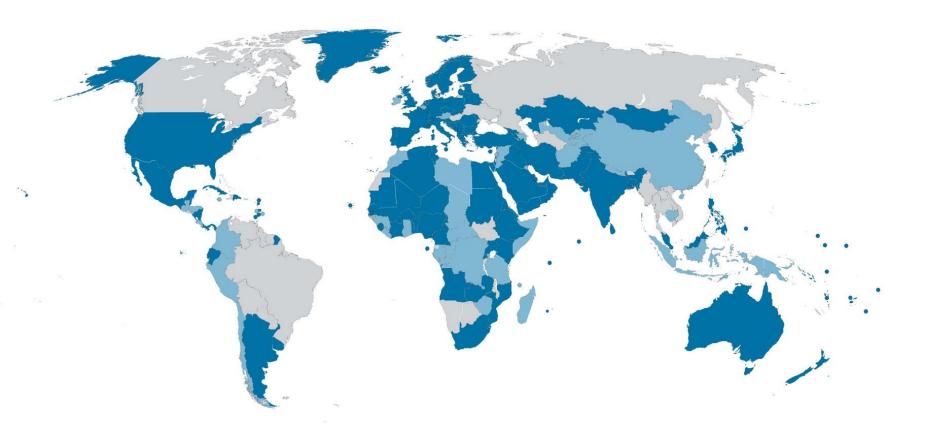


Michael Taylor mtaylor@irena.org IRENA Innovation and Technology Centre

24 October 2013

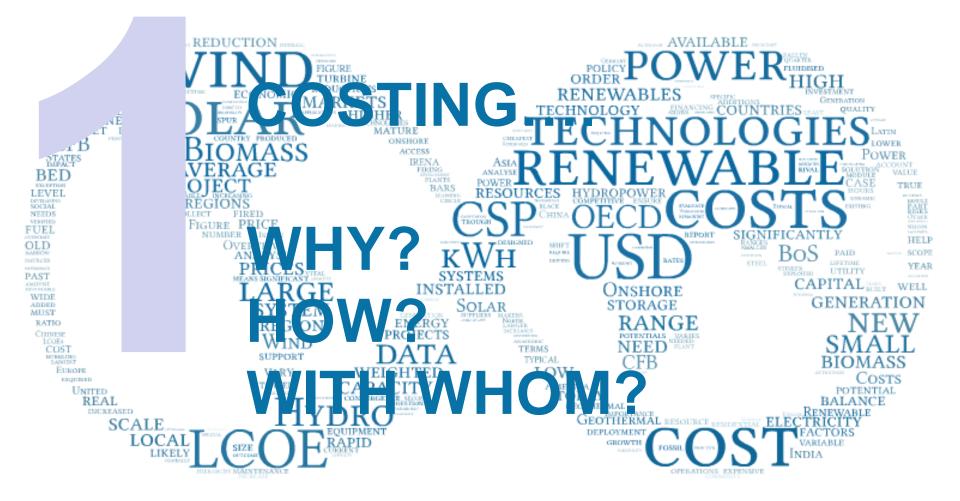






Members of the Agency
 Signatories/States in Accession






Rationale and goals



- Renewable energy can meet policy goals for secure, reliable and affordable energy and access.
- Lack of objective and up-to-date data is a barrier
- Decision making based on: outdated numbers, opinion
- IRENA to strive to become THE source for cost data
- Goals:
 - Assist government decision-making, allow more ambitious policies
 - Fill a significant information gap
- Coverage:
 - Power generation (June 2012 and January 2013)
 - Road Transport (July 2013)
 - Stationary applications (2014)



RENEWABLE POWER GENERATION 2012





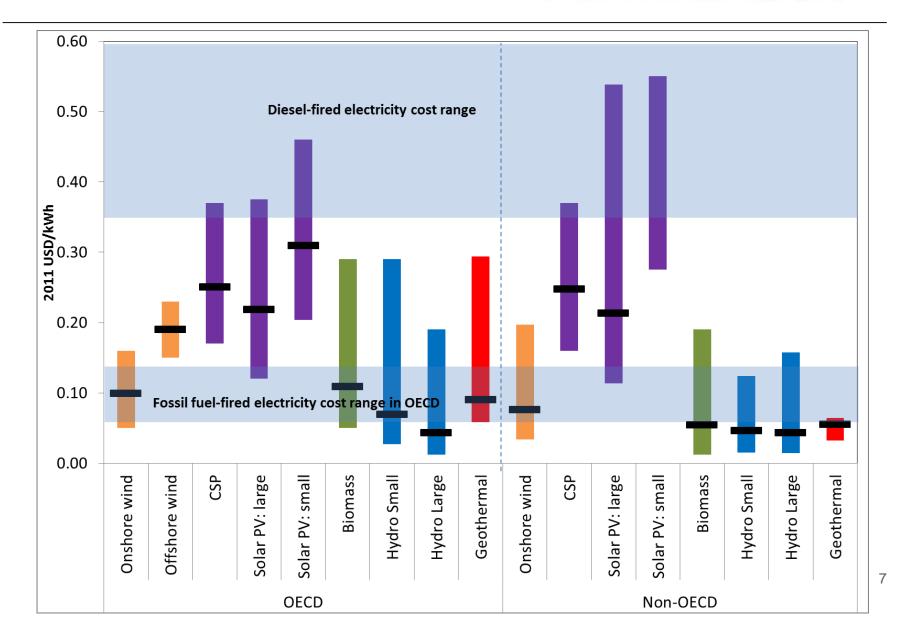




- Renewables now THE economic solution off-grid and for mini-grids, increasingly competitive for grid supply
- A shift in policy focus will need to come
- Dramatic price reductions for Solar PV. Onshore wind competitive at best sites, CSP has great potential.
 Hydropower, geothermal and biomass more mature
- Equipment cost declines and technology improvements
 LCOEs are falling
- Data collection poses challenges
- Why isn't data systematically collected from support policies?

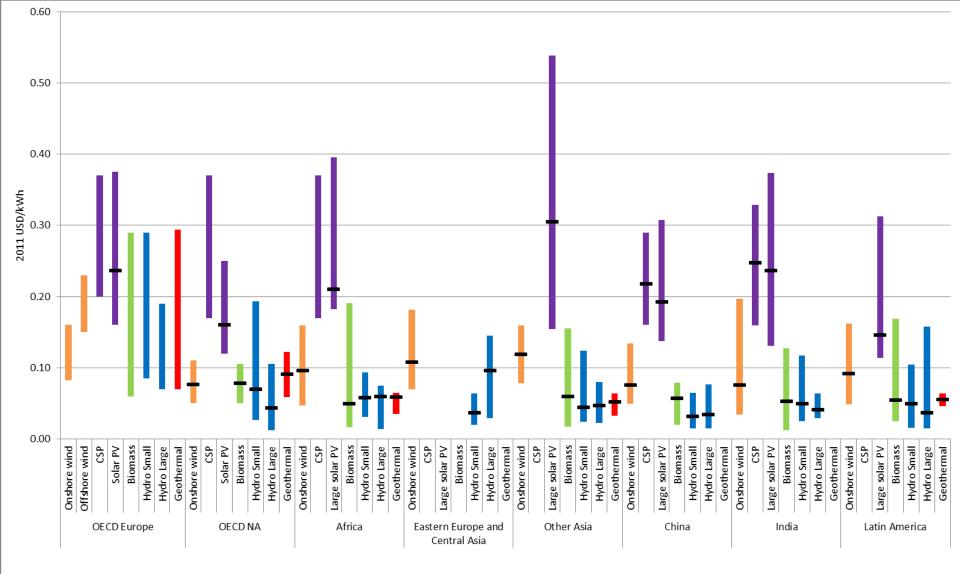
LCOE ranges and averages





Levelised cost of electricity by country/region



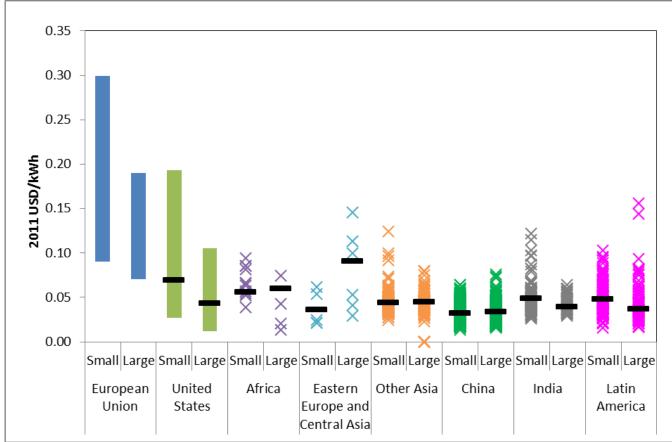


Note: assumes a 10% cost of capital

Hydropower



- Mature technology, flexibility in design in many cases
- Lowest cost electricity of any source in many cases
- Importance will grow with penetration of variable RE

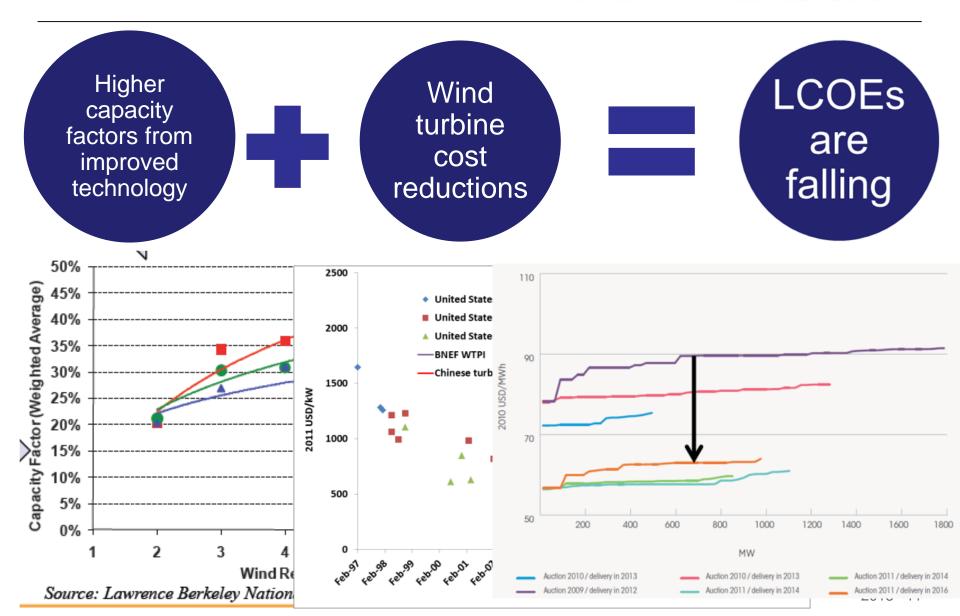




TOO MUCH OF A GOOD THING.....

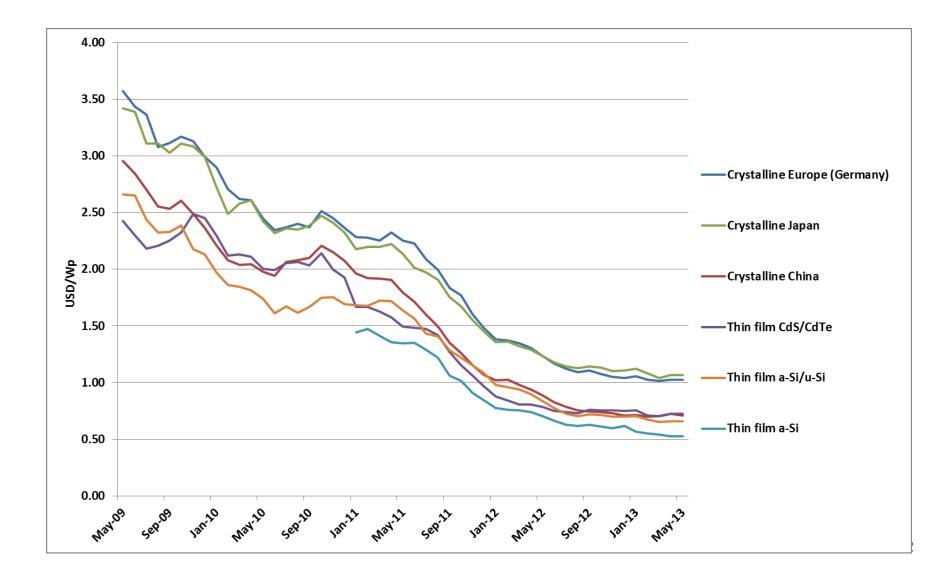
The LCOE of wind





PV modules prices

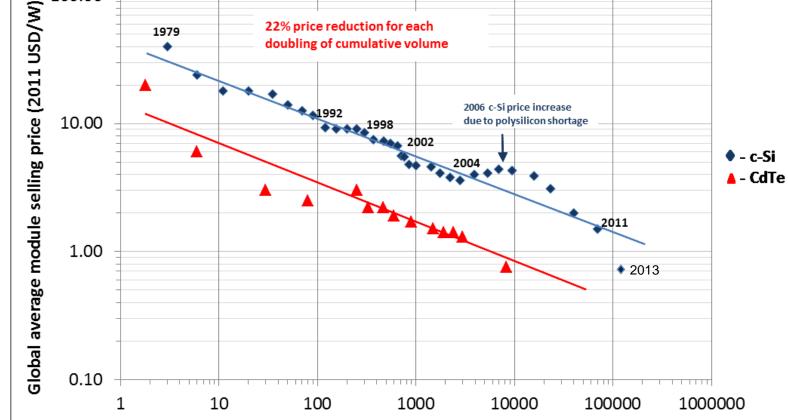




22% price reduction for each 1979 doubling of cumulative volume

Learning rates for PV modules

100.00



Cumulative production volume (MW)

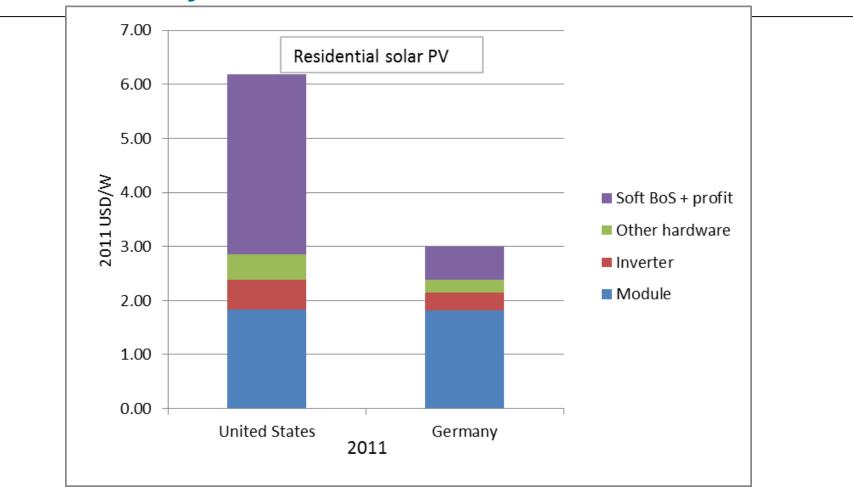
Source: Bloomberg New Energy Finance, February, 2011 and IRENA



International Renewable Energy Agency

An emerging/persistent issue: Balance of system costs?

International Renewable Energy Agency



Cost reduction pass-through will be strongly tied to success in reducing BoS costs

Diagnosis for support policies

- The patient is very healthy Technology improvements, capital costs reducing -> LCOEs falling
- But growing pains may be experienced Rapid growth can lead to significant supply/demand imbalances
- Suggested treatment is very patient specific Trade-offs involved, depends on market, technology and scale
- Preventative measures can be highly effective *Future proofing policies is challenging, but necessary*
- Further basic research required

A lot of data exists, but it is typically not collected, IRENA to change this



International Renewable Energy Agency







Rationale and Plans



- Analysis to date has been based on low hanging fruit
- Engage with business: The Alliance will work at a technical level on data and its availability
- Alliance members share, confidentially, their data on real world project costs
- Entirely voluntary, we work together for mutual benefit
- Establishment period now, offical launch at Assembly
- Goals:
 - more data, better data, a greater focus on analysis of data

Structure



Member countries: Steering group for costing analysis focus One workshop a year

Must nominate institution to deliver data Quarterly newsletter

Alliance Members:

Provide data, confidentially One workshop a year Ability to query the database in detail Quarterly newsletter

Observers:

Quarterly newsletter Mailing list for new publications/analysis





Renewables are increasingly competitive, but more needs to be done to fulfill their potential...

IRENA is part of the solution

mtaylor@irena.org

www.irena.org/costs

