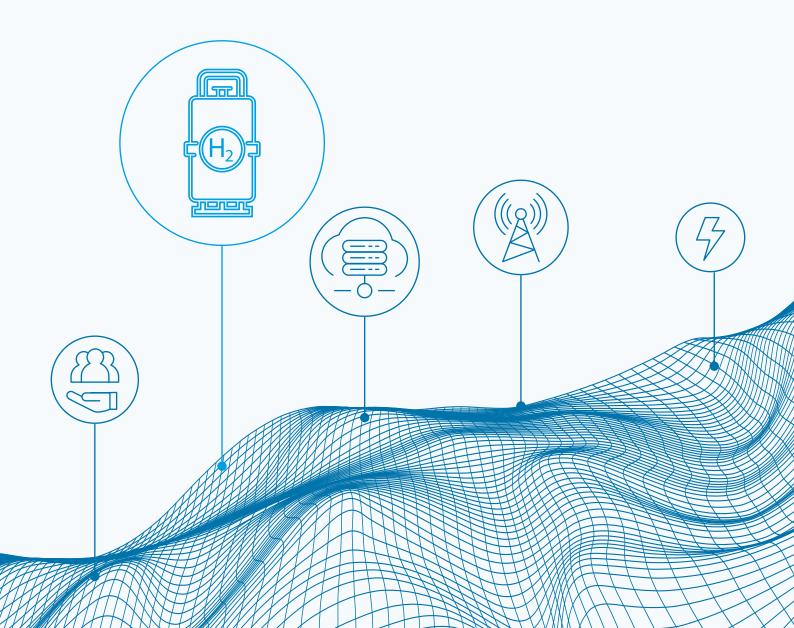


RENEWABLE POWER-TO-HYDROGEN

INNOVATION LANDSCAPE BRIEF





© IRENA 2019

Unless otherwise stated, material in this publication may be freely used, shared, copied, reproduced, printed and/or stored, provided that appropriate acknowledgement is given of IRENA as the source and copyright holder. Material in this publication that is attributed to third parties may be subject to separate terms of use and restrictions, and appropriate permissions from these third parties may need to be secured before any use of such material.

ISBN 978-92-9260-145-4

Citation: IRENA (2019), *Innovation landscape brief: Renewable Power-to-Hydrogen*, International Renewable Energy Agency, Abu Dhabi.

ACKNOWLEDGEMENTS

This report was prepared by the Innovation team at IRENA with text authored by Francisco Boshell and Arina Anisie, with additional contributions and support from Santosh Kamath, Harsh Kanani and Rajesh Singla (KPMG India).

Valuable external review was provided by Bart Biebuyck (Fuel Cells and Hydrogen Joint Undertaking – FCH JU), Tim Karlsson (International Partnership for Hydrogen and Fuel Cells in the Economy – IPHE), Jesper Kansbod (Hybrit), Serge Fossati (Viking Cruises), Marcus Newborough (ITM Power), Yasuhiro Hattori (Energy Agency Fukushima), Wouter Vanhoudt and Thomas Winkel (Hinicio), along with Raul Miranda, Elena Ocenic, Nina Litman-Roventa and Paul Komor (IRENA).

Report available online: www.irena.org/publications
For questions or to provide feedback: publications@irena.org

DISCLAIMER

This publication and the material herein are provided "as is". All reasonable precautions have been taken by IRENA to verify the reliability of the material in this publication. However, neither IRENA nor any of its officials, agents, data or other third-party content providers provides a warranty of any kind, either expressed or implied, and they accept no responsibility or liability for any consequence of use of the publication or material herein.

The information contained herein does not necessarily represent the views of all Members of IRENA. The mention of specific companies or certain projects or products does not imply that they are endorsed or recommended by IRENA in preference to others of a similar nature that are not mentioned. The designations employed and the presentation of material herein do not imply the expression of any opinion on the part of IRENA concerning the legal status of any region, country, territory, city or area or of its authorities, or concerning the delimitation of frontiers or boundaries.

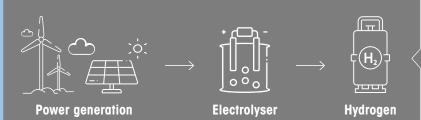
Photographs are from Shutterstock unless otherwise indicated.

This document does not represent the official position of IRENA on any particular topic. Rather, it is intended as a contribution to technical discussions on the promotion of renewable energy.



1_{BENEFITS}

Converting variable renewable energy (VRE) sources to hydrogen via electrolysis can contribute to power sector transformation in several ways:



Reducing VRE curtailment

Long-term energy storage

Providing grid-balancing services via the electrolyser

Using clean H₂ as fuel in other sectors

Transporting renewable power over long distances as H₂

2key enabling factors



Reducing production costs



Improving revenue-stream opportunities



Developing hydrogen infrastructure



Implementing supportive hydrogen policies



Developing safety-related regulations

3snapshot

- → 4% of global hydrogen supply is produced via electrolysis (with the rest being fossil fuel-based)
- → P2H₂ projects are located in Australia, Austria, Canada, Chile, Denmark, France, Germany, Japan and the United Kingdom
- → In 2017, Enel built a micro grid in Chile with a 450 kWh P2H₂ storage system
- → The European Marine Energy Centre installed P2H₂ storage for excess tidal and wave energy in Scotland (UK)

WHAT IS POWER-TO-HYDROGEN?

Hydrogen can be produced by electrolysis, a process that uses electricity to split water into hydrogen and oxygen. When renewable power is used for this process, hydrogen becomes a complementary carrier of renewable energy.

RENEWABLE POWER-TO-HYDROGEN

Hydrogen produced with excess solar PV and wind power can be stored for later use – as a fuel for transport, industry and other sectors. Hydrogen production can be used as a 'smart' load to increase power system flexibility and help to decarbonise the overall economy.

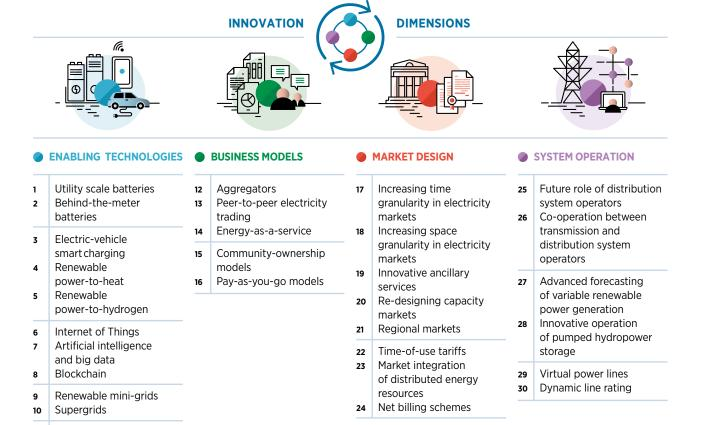
ABOUT THIS BRIEF

This brief is part of the IRENA project "Innovation landscape for a renewable-powered future", which maps the relevant innovations, identifies the synergies and formulates solutions for integrating high shares of variable renewable energy (VRE) into power systems.

The synthesis report, Innovation landscape for a renewable-powered future: Solutions to integrate variable renewables (IRENA, 2019), illustrates the need for synergies among different innovations

to create actual solutions. Solutions to drive the uptake of solar and wind power span four broad dimensions of innovation: enabling technologies, business models, market design and system operation.

Along with the synthesis report, the project includes a series of briefs, each covering one of 30 key innovations identified across those four dimensions. The 30 innovations are listed in the figure below.



Flexibility in conventional

power plants

This brief provides an overview of the concept of power-to-hydrogen (P2H $_2$) and its role in increasing the share of renewable energy in the power sector. P2H $_2$ can provide grid balancing services and long-term storage to manage the variation in power supply from wind and solar photovoltaic (PV) technologies. P2H $_2$ can also enable the use of clean hydrogen, produced from renewable energy sources, as feedstock in industrial processes and thereby help decarbonise other sectors. This brief focuses on the production of hydrogen as a provider of grid balancing services, as well as its use as a carrier and storage medium.

For a more in-depth study of hydrogen technology status and development, and its applications in end-use sectors, please refer to the IRENA Technology Outlook: "Hydrogen from renewable power" (IRENA, 2018a).

The brief is structured as follows:

- I Description
- **II** Contribution to power sector transformation
- **III** Key factors to enable deployment
- IV Current status and examples of ongoing initiatives
- **V** Implementation requirements: Checklist

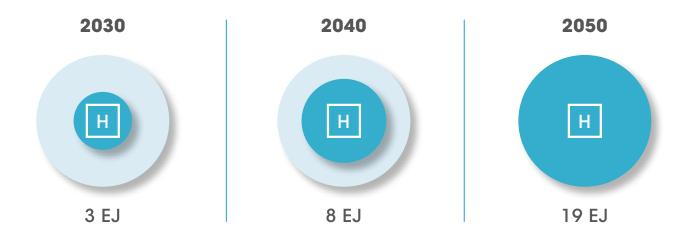


I. DESCRIPTION

The hydrogen industry is well-established and has decades of experience in industrial sectors that use hydrogen as a feedstock. Hydrogen can be produced via several processes, such as steam methane reforming (SMR), coal gasification, renewable liquid reforming (using ethanol) and electrolysis. This brief focuses on hydrogen produced from renewable electricity through

electrolysis, i.e. renewable power-to-hydrogen, an approach regaining attention especially in power systems with high shares of VRE. IRENA analysis indicates that hydrogen production with renewable electricity should reach 19 EJ in 2050, in order to achieve the global energy transformation and decarbonisation targets (IRENA, 2019b).

Figure 1: Growth in hydrogen production with renewable electricity in Paris Agreement-aligned scenario



Source: IRENA, 2019b

Table 1 Brief description of electrolysers

	Type of electrolyser		
	Alkaline	PEM	SOE
Development status	Commercial	Commercial, small- and medium-scale applications (< 300 kW)	Undergoing research
Brief description	 Transport of hydroxide ion through electrolyte Hydrogen generated at cathode A liquid alkaline solution of sodium or potassium hydroxide used as electrolyte 	Water reacts at the anode to form oxygen and hydrogen ions (protons) Electrons flow through an external circuit and hydrogen ions selectively move across the PEM to the cathode Electrolyte is a solid speciality plastic material	 Water at the cathode combines with electrons from the external circuit to form hydrogen gas and negatively charged oxygen ions The oxygen ions pass through the solid ceramic membrane and react at the anode to form oxygen gas and generate electrons for the external circuit A solid ceramic material used as the electrolyte
Operating temperature	100-150 °C	70-90 °C	700-800 °C

Sources: Bertuccioli et al., 2014; Office of Energy Efficiency & Renewable Energy, 2018.

An electrolyser is a device that splits water into hydrogen and oxygen using electricity. When electricity produced from renewable energy sources is used in this process, the hydrogen becomes a carrier of renewable energy, complementary to electricity. As described in Table 1, there are three main types of electrolyser: an alkaline electrolyser; a proton exchange membrane (PEM) electrolyser; and a solid oxide electrolyser (SOE).

Hydrogen produced during the process of electrolysis can be used as a medium for energy storage and for applications such as producing heat for buildings, refuelling fuel cell vehicles and as a source of feedstock for industry (Figure 2). An important distinction between hydrogen and other forms of energy storage is that hydrogen can be stored and transported through the existing natural gas network. Little investment is needed to adapt natural gas infrastructure to transport hydrogen. Blending hydrogen with other gases means that pure hydrogen is no longer available for direct use in different applications, e.g. fuel cell vehicles. Extracting pure hydrogen from blended gas is possible, but it is expensive and complicated, so there is an economic tradeoff to be made between the various hydrogen applications.

ELECTRICITY Aviation By-product Biomass-Imported Rehydrogen based electrification (Power-to-Power) hydrogen Heavy-duty **BUILDINGS POWER** CO, (CC) **TRANSPORT** Fuel-cell electric Electrolyser vehicles Renewable electricity **INDUSTRY** Fuel-cell Storage Methanation Blending trains (salt caverns, storage tanks) High-grade Industry heat feedstock (>650°C) Grid Gas grid Shipping

Figure 2: Concept of P2H₂ and the end-use applications of hydrogen

Source: IRENA, 2018a

As Figure 2 illustrates, hydrogen contributes to "sector coupling" – on the one hand between the power system and on the other between the industrial, buildings and transport sectors. Sector coupling creates extra loads that represent new markets for hydrogen produced from VRE sources, furthering the integration of high shares of VRE in the power system.

Well-defined safety standards, appropriate ventilation and leak detection are required to ensure safe operations with hydrogen. It is a highly flammable gas¹ and can burn at a wide range of concentrations. These standards already exist for various industrial applications, but they may need to be streamlined considering emerging new applications of hydrogen, for example as a fuel for cars.

¹ The US National Fire Protection Association gives hydrogen a 4, the highest flammability rating, denoting materials "that completely vaporise at normal pressure and temperature and burn readily".

II. CONTRIBUTION TO POWER SECTOR TRANSFORMATION

Producing hydrogen from renewable power, especially when there is excess renewable electricity generation in the system, helps avoid curtailment and thereby improves the return on investment for VRE asset owners.

Electrolysis can also enhance the reliability of power supply by providing flexibility services when needed. With increasing penetration of VRE resources such as solar PV and wind, large-scale storage solutions and grid stability management are becoming critical issues in system operation.

Electrolysers can help integrate VRE into power systems, as their electricity consumption can be adjusted to follow wind and solar PV power generation, where hydrogen becomes a medium of storage for renewable electricity.

Thus, electrolysers offer a flexible load and can also provide grid balancing services (upwards and downwards frequency regulation). The hydrogen produced can be further used in the industrial and transport sectors and as a fuel, or it can be stored and then converted back into electricity. Moreover, stored hydrogen may enable the efficient distribution of energy across regions, facilitating VRE consumption in areas where VRE generation is difficult or direct electrification of an end-use energy application.

Reducing curtailment of excess VRE generation

At times that renewable energy cannot be fed into the power grid due to network constraints or low demand, it could be supplied to electrolysers for production of hydrogen via electrolysis. Procuring excess renewable energy (that is likely to be curtailed or sold at near zero marginal prices) can significantly help improve the economics of hydrogen production. Offtake of excess renewable energy also enables VRE asset owners to gain incremental revenues and reduces their exposure to volatility in power prices.

This option, however, requires great availability of renewable power (especially at relatively low cost) to ensure a good load factor at the electrolysis facility. Low load factors yield a high levelized cost of hydrogen (LCOH), as the CAPEX of the electrolyser, a key component of the hydrogen cost, needs to be allocated to low production volumes (IRENA, 2018a). Figure 3 showcases different LCOH at current technology cost levels and in 2025 for an Alkaline electrolyser connected to the Danish grid.

In Spain, for example, demonstration projects are using hydrogen for the municipal bus fleet on islands, which is cost-efficient thanks to cheap electricity from solar PV combined with grants for the buses, translating into breakeven costs with the conventional buses (today already). In Sweden, hydrogen is used to decarbonise the steel industry with the goal of decarbonising the industry by 2035. By 2030, it is estimated that the share of VRE curtailment will be around 10–30% in Sweden, which provides more incentives for renewable hydrogen².

ALK LCOH - GRID CONNECTED DENMARK 14.0 12.0 10.0 (0.0 lb) 8.0 6.0 6.0 4.0 2.0 0 10% 20% 30% 40% 70% 80% 100% 50% 60% 90% **LOAD FACTOR** 2017: Electricity mix DK 2025: Electricity mix DK Target Costs

Figure 3: Levelised cost of hydrogen (LCOH) produced via alkaline electrolyser in Denmark

Source: IRENA, 2018a

Providing long-term energy storage

While intraday imbalances caused by VRE generation might be better managed with batteries in economic terms, seasonal variations need long-term storage solutions such as P2H₂ (Eichman and Flores-Espino, 2016). Hydrogen can serve as a long-term storage medium, with the capability of storing energy for several months. Table 2 below provides a comparison of various energy storage technologies and their storage capability.

Long-term storage options can help countries with significant seasonal differences between power demand and renewable power generation to integrate more renewable power into the grid. For example, Germany's energy demand is 30% higher in winter than in summer. However, renewable energy sources generate around 50% less power in winter than in summer (Hydrogen

Council, 2017a). $P2H_2$ can therefore potentially assist in shifting the supply of renewable energy from seasons with low demand to seasons with high demand.

Currently, storing power in the form of hydrogen is not financially viable³. Given that a main advantage of VRE-based hydrogen is that it reduces carbon dioxide (CO₂) emissions, policy measures that account for the cost of CO₂ emissions would improve the economic case for hydrogen storage and its subsequent use for power generation. The economics are expected to improve due to technological development. For example, the Hydrogen Council expects the cost of power storage in the form of hydrogen to fall to EUR 140 per megawatt hour (MWh) by 2030⁴, which is lower than the projected cost for pumped hydro storage (about EUR 400 per MWh) (Hydrogen Council, 2017a).

Currently, the cost of emissions is generally not included while analysing the financial viability of any project. One of the methods to improve the technology's financial viability is to price in the emissions, while encouraging hydrogen storage for power generation and discouraging conventional power generation.

⁴ The cost quoted is for power-to-hydrogen-to-power.

Table 2 Comparison of various energy storage technologies and their storage capability

Storage technology	Efficiency (%)	Typical storage capacity	Typical discharge time	Maturity of technology
Hydrogen energy storage	30-45%	< 1 GW	< 1 h-1 000+h	Under RD&D
Batteries	70-85%	< 100 MW	< 5 h	Under R&D in some regions and commercialised in United States, United Kingdom and Australia
Compressed air energy storage (CAES)	45-70%	< 10 MW	5-100 h	RD&D
Flywheels	85-100%	< 1 MW	< 30 min	R&D
Pumped hydro storage (PHS)	70-85%	0.1-1 GW	10-500 h	Commercialised

Note: GW = gigawatt; h = hour; min = minute; MW = megawatt; R&D = research and demonstration;

RD&D = research, development and demonstration.

Source: Adapted from California Hydrogen Council, 2015; NREL, 2014; IEA, 2014

Providing grid balancing services

Frequent fluctuations in power generation from variable sources call for rapid-response balancing options. The electrolyser systems used to produce hydrogen can be cycled up and down rapidly as a flexible load, providing grid services such as frequency regulation. The performance of

alkaline and PEM electrolyser technologies differs when used to provide specific grid services. In general, alkaline electrolysers offer less flexibility as compared to PEM electrolysers, as shown in Table 3 below. Alkaline electrolysers are unlikely to offer grid services with an activation time of less than 30 seconds (Tractebel, ENGIE and Hinicio, 2017).

Table 3 Flexibility capability of electrolysers

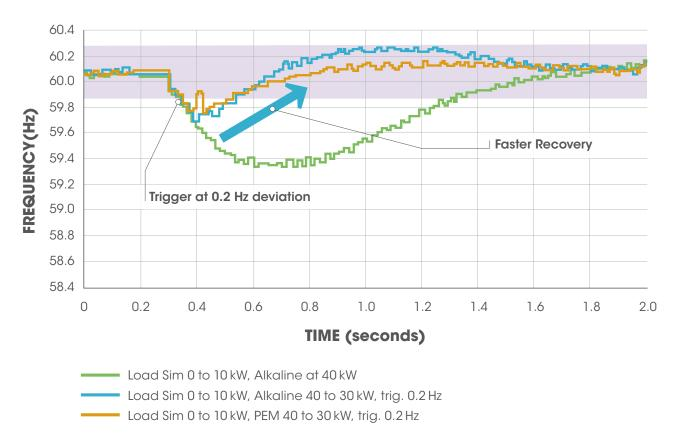
	Alkaline electrolyser	PEM electrolyser
Load range	15–100% of nominal load	0–160% of nominal load
Start-up	1-10 minutes 1 second-5 minutes	
Ramp-up	0.2–20% per second 100% per second	
Ramp-down	0.2–20% per second 100% per second	
Shutdown	1–10 minutes Seconds	

Note: The ramp-up and ramp-down figures are percentage of nominal load.

Experimental analysis done by the US National Renewable Energy Laboratory (NREL) demonstrates the use of electrolyser technology for utility-scale grid stabilisation services. The experiment shows that electrolysers can rapidly change their load point in response to grid needs and at the same time accelerate recovery in case of frequency deviation (Gardiner, 2014). Figure 4 shows the result of the experiment conducted to maintain the frequency of the system at 60 Hz.

A load simulator was used to generate harmonics on the grid (green line on Figure 4), which reduces the frequency below the lower limit of 59.8 Hz. A control signal is generated when the frequency reaches a defined point, and that signal is transmitted to the electrolysers to reduce power consumption. The red and blue lines in the graph show the response of the electrolysers (by reducing their power consumption) once the frequency deviates by 0.2 Hz. The time taken for such response was less than a second.

Figure 4: Use of electrolyser for fast frequency response



Note: Hz = hertz. Source: Gardiner, 2014

Supporting sector coupling strategies by increasing the use of renewable power in other sectors

Hydrogen can be used to couple renewable electricity with other energy use sectors as depicted in Figure 2. Some of the applications of hydrogen are listed below.

- As feedstock: Hydrogen can be used as feedstock in the chemical industry. It is a key input to the production of ammonia, synthetic fuels and various types of fertiliser. It can also be used in the methanation process to produce methane from CO₂. Hydrogen is also used to produce synthetic liquid fuels from biomass, which increases the efficiency of biomass utilisation significantly. Hydrogen can also be used to replace fossil fuels and act as a reducing agent in heavy industries such as steel. In Sweden, for instance, the HYBRIT project aims to replace coking coal with hydrogen in the ore-based steelmaking process.⁵
- As fuel: Hydrogen can be directly used as a fuel in the transport sector or to provide power using fuel cells. For example, Europe hosts 95 hydrogen stations where a fuel cell can be refuelled in three minutes for a range of 500-800 kilometres (H2 live, 2019). Another way to use hydrogen as a fuel is to blend it with natural gas in the existing natural gas pipelines. Standards suggest blending up to 10% hydrogen (by volume),6 with a potential to increase it to 20% (Hydrogen Strategy Group, 2018) (NREL, 2015) (IRENA, 2018a). However, the appropriate blend may vary significantly between pipeline network systems and natural gas compositions and must therefore be assessed on a case-bycase basis (NREL, 2013; ARENA, 2018). The current limit on hydrogen in gas turbines and engines is 1-2%, which can be increased to 10-15% with minor retrofitting (Maroufmashat and Fowler, 2017).

Enabling distribution of renewable power across regions and globally

Transporting energy in the form of hydrogen can allow renewable energy to be supplied to regions with scarce renewable energy resources (Hydrogen Council, 2017a).

Hydrogen can be transported using a gas pipeline network or vessels. Transporting renewable power in the form of hydrogen over long distances could be an economically attractive option in the long term, especially in those cases where the electricity grid has insufficient capacity or where building new infrastructure would be too impractical or expensive. This might be the case for offshore wind generation, where hydrogen could be produced offshore and then transported to the shore via natural gas pipelines, either converting existing offshore pipelines or using newly installed pipelines where the costs are lower than laying submarine cables.

Also, regions with abundant and cheap renewable energy sources but not enough demand could produce hydrogen to be transported to regions with limited renewable generation but high demand. Transport of renewable energy via hydrogen could be developed at different scales, from local to international. The latter option is being investigated in several countries that either have abundant renewable energy potential (e.g. Australia) or limited indigenous renewable energy potential, such as Japan (IRENA, 2018a). Several pilots are being conducted to find out the most cost-effective or economical way to transport hydrogen over long distances. One example is the Hydrogen Energy Supply Chain (HESC) pilot project being undertaken in Japan (Hydrogen Strategy Group, 2018).

Also, harnessing the high potential of solar energy in equatorial countries, storing it in the form of hydrogen, and transporting it to regions with high energy demand, such as Europe,⁷ might be economical (Hydrogen Council, 2017a).

Micro-grids and fuel cell applications

Due to their modularity, fuel cells typically are employed in decentralised applications, offering electricity grid support and black start capability for micro-grids (Steinberger-Wilckens et al., 2017; Gardiner, 2014). In Japan, residential fuel cell systems are deployed to provide consumer grid independence. The government of Japan aims to install 1.4 million residential co-generation fuel cell systems by 2020, and 5.3 million by 2030. Currently, more than 220 000 residential fuel cells systems are installed in Japan (Bloomberg New Energy Finance, 2017; FCHEA, 2019).

⁵ The HYBRIT project is a joint venture of SSAB, LKAB and Vattenfall established in 2016. The project aims to drastically change the steelmaking process with a goal to provide fossil-free steel by 2035.

⁶ For most infrastructure components (IRENA, 2018a).

Analysis by the Hydrogen Council assumes that renewable energy is harnessed at the highest potential of solar energy in equatorial countries and transported to regions with high energy demand in the form of hydrogen. The report also assumes that the cost of solar power in the Netherlands is double the production cost of solar in the sunbelt regions.

III. KEY FACTORS TO ENABLE DEPLOYMENT

Reducing production costs and improving revenue-stream opportunities

Electrolysers have been long used in several industries. They are regarded as a "mature" technology for industrial applications. However, their potential in energy applications is still evolving (FCH JU, 2014). P2H₂ requires performance improvement and cost reduction, accompanied by unlocking and monetising the value streams from the use of the electrolysers and the hydrogen.

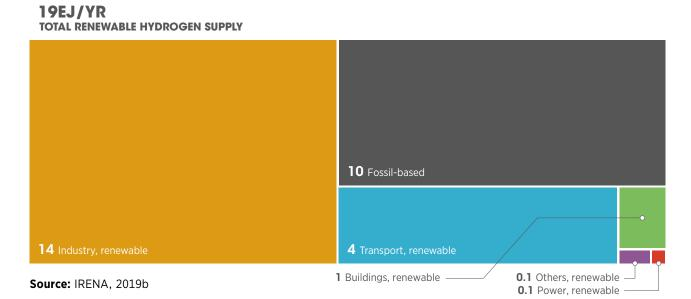
A market for hydrogen needs to be established for $P2H_2$ to be deployed successfully. As discussed, hydrogen can be used across many different sectors: transport, power sector, industrial feedstock, and producing heat for residential as well as industrial purposes.

IRENA analysis shows that by 2050 hydrogen has the potential to supply nearly 29 EJ of global energy demand, two-thirds of which would come from renewable sources (Figure 5).

In the industrial sector, 14 EJ of renewable hydrogen would be consumed in 2050, largely in the iron and steel subsectors, and also for ammonia production.

In the transport sector, hydrogen can be used in fuel cell electric vehicles (FCEVs), mostly for heavier freight transport but also for some passenger transport. The transport sector would be the second largest user of renewable hydrogen (after the industry sector) at around 4 EJ per year by 2050.

Figure 5: Hydrogen supply in 2050 by source of production (EJ/yr)



In the buildings sector, hydrogen can be blended with natural gas or combined to produce synthetic methane and injected in gas grids. The gas grid in this scenario would function as an existing large-scale storage asset, accommodating and distributing low cost renewable electricity (IRENA, 2019b).

Upfront capital costs can be substantial in setting up hydrogen infrastructure such as electrolysers, transport infrastructure and storage. These costs, coupled with high tariffs for electricity (procured from utilities, VRE generators or the wholesale market), make hydrogen even more expensive to produce through electrolysis. Technology and infrastructure costs must therefore be continually reduced, while existing regulatory and market frameworks must be adjusted or redesigned to accommodate the potential of P2H₂.

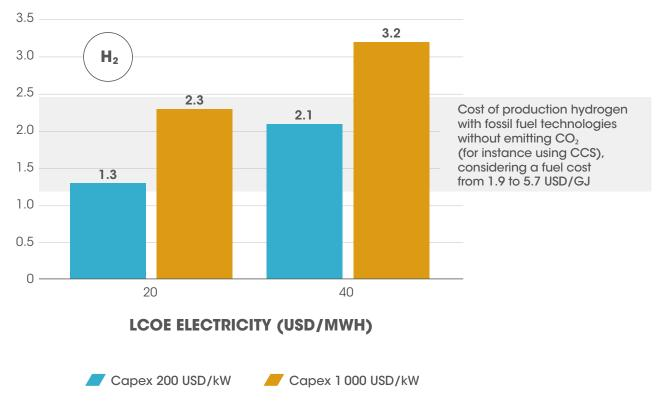
The cost of producing hydrogen from electrolysis is currently in the range of EUR 2.4–6.7 per kilogram (kg) depending on geography and various operating parameters, compared to EUR 1.3–3.0 per kg via SMR process (Tractebel, ENGIE and

Hinicio, 2017). Electricity costs alone constitute a major part of the total cost of producing hydrogen from electrolysis. Electricity's contribution to the overall cost of hydrogen depends on the cost of electricity itself, the size of the installation, load hours and the location of the electrolyser. While the cost of electricity is on average 30% of the total cost of producing hydrogen, in some cases it may be as high as 60% (Ainscough, Peterson and Miller, 2014). The levelised cost of hydrogen (LCOH) (USD/ KgH₂) is directly proportional to electrolyser load factors. The higher the load factor, the lower would be the share if fixed cost and the higher is the share of electricity cost in the LCOH. Therefore, lower electricity costs enhance the cost effectiveness of electrolytic hydrogen, for example by using excess renewable power that is expected to be curtailed or by placing hydrogen electrolysis plants in locations with very low renewable electricity costs.

IRENA analysis shows that hydrogen produced from electricity can be competitive if the price of electricity falls to below USD 30/MWh or if electrolyser costs decline significantly (IRENA, 2019b).

Figure 6: Levelised cost of hydrogen (USD/kgH₂)produced at different electricity prices (USD/GJ) and electrolyser CAPEX (USD/kW

LCOH (USD/KG H₂)



Note: the analysis considers electrolyser running full load hours per year

Source: IRENA, 2019b

Since electricity is an important cost factor, the trend of rapid reductions in the cost in electricity from wind and solar PV technologies creates an important opportunity for hydrogen production in locations with abundant solar and wind resources. Policies related to managing curtailment, remunerating seasonal balancing capacity and taxation should be reassessed.

Policy makers should aim to provide a platform to monetise the flexibility offered by electrolysers, while also allowing revenue stacking from all services provided by the electrolyser. This may lead to greater economic viability for electrolysers. For instance, a study done for California shows that a potential cost reduction of 21% could be achieved for the production and delivery of electrolysed hydrogen if electrolysers were allowed to provide ancillary services to power systems, in addition to their participation in electricity markets (Figure 7) (Eichman and Flores-Espino, 2016).

Develop a hydrogen infrastructure

For $P2H_2$ to contribute to power sector transformation, hydrogen-related infrastructure needs to be developed in such a way as to promote the creation of a hydrogen ecosystem. This would enable the sustained development of all the necessary stages: production, transmission, storage and consumption.

One of the key challenges in the adoption of hydrogen fuel is the lack of cost-efficient storage options. Hydrogen storage is very expensive on a small scale and is currently unavailable for largescale use. Moreover, the transport of hydrogen by means other than road or pipeline is still in the early phases of development. New ship designs may be required to carry liquefied hydrogen on sea routes - for example, new designs are being built as part of the HESC pilot project in Victoria (Hydrogen Strategy Group, 2018). Some companies are in the process of developing alternative means of hydrogen transport by conveying it in a liquid carrier, such as Hydrosil by HysiLabs, or developing a cartridge-based storage solution for hydrogen, such as STOR-H by Aagius. Investment in research and development to create mature storage solutions may enable the rapid adoption of hydrogen for a variety of purposes.

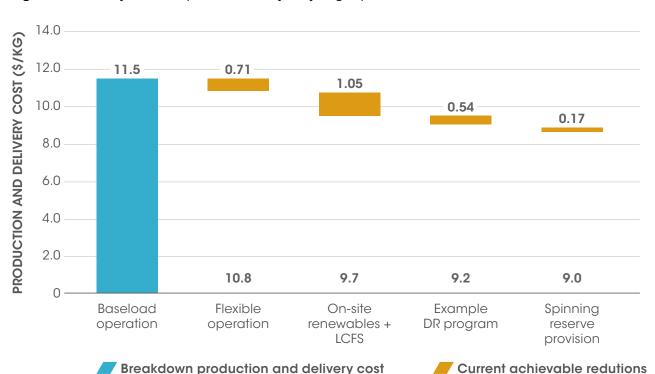


Figure 7: Summary of cost impact on electrolytic hydrogen production in California

Note: DR = demand response; LCFS = Low Carbon Fuel Standard.

Source: Eichman and Flores-Espino, 2016

Pursue supportive policies for renewable hydrogen usage

Deployment of hydrogen infrastructure needs a co-ordinated approach between various stakeholders. Furthermore, many of the investments in hydrogen infrastructure rely on a relatively long time commitment of 10–20 years for financial viability. Hence, a strategic road map is required to mitigate the risks and realise the benefits of hydrogen deployment. Governments could consider adopting national/regional action plans for the sector, with clear goals to stimulate the deployment of a renewable hydrogen infrastructure.

To achieve rapid scale-up, a stable and supportive policy framework is needed to encourage the appropriate private investments. This is the case across the entire supply chain (equipment, manufactures, infrastructure operator, vehicle manufacturers etc). In the transport sector, a holistic approach is needed to drive the sector towards hydrogen-fuelled zero-emissions scenario, taking into account all stakeholders: customers, car manufacturers, hydrogen producers and transporters (supply trucks and ships), equipment suppliers (e.g. electrolysers, liquefiers, storage tank manufacturers) and infrastructure developers. Figure 8 summarises the key challenges facing the hydrogen industry at every step of the value chain, and proposes a set of policy measures to overcome them (IRENA, 2018a).

Several countries are already developing road maps to convert renewable energy to hydrogen and use it in various applications. Chile, Australia, Uruguay and Argentina⁸ aim to convert their surplus renewable energy into hydrogen, and Japan aims to develop supply chains to import hydrogen from these countries and use it for various applications such as transport, industrial processes and power generation (IRENA, 2018a; Hydrogen Strategy Group, 2018; METI, 2017).

In 2016 Noordelijke Innovation Board released a document entitled "The green hydrogen economy in the Northern Netherlands", with a high-level road map for a hydrogen economy detailing hydrogen production projects, markets and various issues related to infrastructure and society (NIB, 2016).

More pilot studies would be useful to better understand different technical and operational challenges of P2H₂. Pilots⁹ or demonstration projects should ideally focus on improving the conversion efficiency of power to hydrogen and vice versa. Currently the conversion efficiency of P2H₂ systems is in the range of 50–70% (Energy Storage Association, 2018; IRENA, 2018a). Improving system efficiency will help reduce the cost of hydrogen produced through electrolysis.

Develop and enforce regulations related to safety

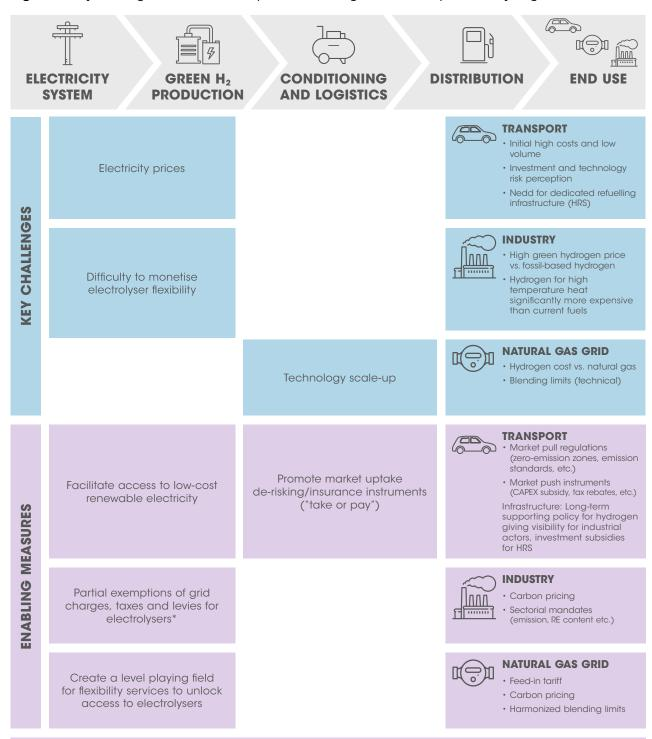
Hydrogen is a highly flammable gas. The US federal government has already specified safety regulations for the handling and storage of hydrogen. Some of these regulations should be reassessed to reflect technological advancement in decentralised hydrogen storage, and while there are adequate safety regulations regarding traditional uses of hydrogen, the lack of safety regulation for upcoming uses of hydrogen (such as cartridge-based storage solutions for road vehicles) acts as a barrier to commercialisation.

Pilot studies are needed to understand various issues related to hydrogen handling, especially when existing infrastructure is retrofitted or repurposed for use in hydrogen applications, such as converting natural gas pipelines to transport pure hydrogen, as is being currently considered in the Netherlands, Spain and in the United Kingdom.

⁸ Chile and Australia aim to convert excess solar power into hydrogen, while Uruguay and Argentina aim to convert excess wind power into hydrogen.

⁹ For some countries pilots may still be needed, but given the number of pilots and demonstrations that have been done, some jurisdictions are looking at going from the pilot/demonstration stage to commercial-scale projects. The Northern Netherlands is looking to put in 100-1 000 MW of renewable energy sources to generate hydrogen for industry and transport applications while replacing the use of natural gas. Japan is building a port facility to import liquefied hydrogen from Australia derived from brown coal, and from Brunei, for transport and energy uses.

Figure 8: Key challenges and overview of possible enabling measures for power-to-hydrogen



RECOGNISING HYDROGEN'S ROLE IN ENERGY TRANSITION

*Provided that they run in system beneficial mode **Source:** IRENA, 2018a.

IV. CURRENT STATUS AND EXAMPLES OF ONGOING INITIATIVES

Key facts about the developments in power to hydrogen are presented in Table 4, followed by some pilot projects.

Table 4 Key facts about power-to-hydrogen

Description	Key facts
Share of hydrogen produced by electrolysis	4% of the global hydrogen supply is produced via electrolysis (the rest is fossil fuel-based) 1
Cost of hydrogen production from electrolysis	• Cost of hydrogen production from electrolysis, through PEM, in 2017: EUR 6.7/kg of H_2 ; potential to drop to EUR 4.1/kg in 2025 ² (PEM technology is better-suited to provide flexibility)
	• PEM CAPEX cost is expected to decrease from EUR 1 200/kW (2017) to EUR 700/kW (2025) ¹
	• Alkaline CAPEX cost is expected to decrease from EUR 750/kW (2017) to EUR 480/kW (2025) ¹
Cost of hydrogen infrastructure	USD 8-10/kg (current estimates)
(including production, logistics for distribution)	USD 2-4/kg (expected in near future) ¹
Key countries with P2H ₂ applications	P2H₂ projects are located in (inter alia) Australia, Austria, Canada, Chile, Denmark, France, Germany, Japan, United Kingdom and United States
Countries with goals for introducing hydrogen in transport sector	China, France, Germany, Netherlands, Japan, Korea, United Kingdom and United States ⁴
Hydrogen demand expected in future by sector	World: Total demand for hydrogen to increase from almost 8 EJ today ¹ to 29 EJ in 2050 ⁵ .
	Europe: 2.8 GW of electrolyser capacity expected by 2025 ²
	Japan: 300 000 tonnes per year (target by 2030) ⁶

Note: CAPEX = capital expenditure.

Source: ¹ IRENA, 2018a, ² Tractebel, ENGIE and Hinicio, 2017; (note that prices are for the European market only);

³ CORFO, 2018; ⁴ based on IPHE presentation at IRENA Innovation Day, Uruguay, June 2019; ⁵ IRENA, 2019;

⁶ METI, 2017.

Examples of projects using hydrogen to reduce VRE curtailment

GRHYD demonstration project, France

A consortium led by ENGIE is demonstrating a hydrogen energy storage project in France, named GRHYD. As France aims to meet 23% of its gross end-user energy consumption from renewable sources by 2020, the GRHYD project plans to convert surplus energy generated from renewable energy sources into hydrogen. The hydrogen is blended with natural gas to create a product called Hythane(1), and then used within the existing infrastructure. The project aims to demonstrate the technical, economic, environmental and social advantages of mixing hydrogen with natural gas as a sustainable energy solution. Hythane(1) is being injected into the natural gas distribution network of Le Petit Village and is also fed to a natural gas vehicle refuelling station in Dunkirk (ENGIE, 2018).

HyBalance (FCH JU) project, Denmark

The Fuel Cells and Hydrogen Joint Undertaking (FCH JU) is supporting research, technological development and demonstration activities in fuel cell and hydrogen energy technologies in Europe, with the aim of accelerating their commercialisation. The HyBalance project is one of several under the FCH JU. It aims to demonstrate the use of hydrogen in the energy system in Denmark. Excess wind power is used to produce hydrogen by electrolysis, which helps to balance the grid. The hydrogen is then used in the transport and industrial sector in Hobro, Denmark. The project is expected to help identify potential revenue streams from hydrogen and changes to the regulatory environment needed to improve the financial feasibility of P2H₂.

Examples of projects using hydrogen to provide balancing services to the grid

"Plug and Play" micro-grid, Chile

In 2017 Enel started operating a micro-grid in Chile comprising a 125 kW-peak solar PV facility combined with a total of 582 kilowatt hours (kWh) of energy storage capacity, using a lithium-ion battery (132 kWh) and P2H₂ systems (450 kWh). This micro-grid system can provide 24 hours of clean energy without any diesel-based power back-up system. The main advantage of this system is that it can work with both ongrid and off-grid systems. It can also be moved geographically to provide power at any location small community, camps, etc. The project demonstrates that hydrogen can help provide a power back-up option in micro-grids, which are traditionally supported by diesel generators (Enel, 2017; Brasington, 2018).

H2Future (FCH JU) project, Austria

H2Future is an FCH JU project under which a 6 MW electrolyser was installed by Siemens at the Voestalpine Linz steel production site in Austria. The project aims to study the use of electrolysers to provide grid balancing services, such as primary, secondary and tertiary reserve, while also providing hydrogen to the steel plant. Hydrogen is produced using electricity during off-peak hours to take advantage of time-of-use power prices (European Commission, 2018).

REFHYN (FCH JU) project, Germany

REFHYNE is an FCH JU project that has seen a 10 MW electrolyser installed at a large oil refinery in the Rhineland, Germany. It aims to provide hydrogen necessary for refinery operations, produced using electricity instead of natural gas. Producing hydrogen with electricity generated from renewable power sources could help significantly reduce $\rm CO_2$ emissions from the Shell Rheinland refinery. The electrolyser, at the same time, is expected to balance the internal electricity grid of the refinery and provide primary control reserve service to the German transmission system operators (FCH JU, 2018).

Examples of projects using hydrogen as a renewable energy carrier

Surf 'N' Turf Initiative - Orkney, United Kingdom

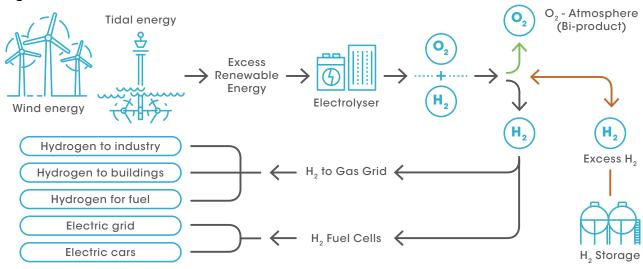
The Surf 'N' Turf initiative uses power generated from tidal and wind energy produced on the island of Eday, Orkney. Eday is home to 150 people who collectively own a 900 kW wind turbine. The turbine was vulnerable to curtailment for various reasons. The Surf 'N' Turf initiative converts excess wind and tidal energy into hydrogen via a 500 kW electrolyser on the island; the hydrogen is then transported from Eday on ships to Mainland Orkney (Surf 'N' Turf Initiative, n.d.). The hydrogen produced can either be used in industries and households during emergencies, or during lean seasons when renewable energy generation is low. Figure 9 shows the schematic structure of the initiative.

Subsequently, a further 1 MW electrolyser was added on the island of Shapinsay. The hydrogen produced is transported to Kirkwall for multiple purposes, which include producing auxiliary power, heat for ferries in Kirkwall harbour, fuelling a fleet of hydrogen range-extended light vehicles, and heating for buildings in the Kirkwall area (BIG HIT. n.d.).

Stone Edge Farm Micro-grid, California, United States

The Stone Edge Farm micro-grid in California was not able to export excess renewable power to the California Independent System Operator (CAISO) market in an economically viable way. One of the challenges in exporting power was to comply with the minimum threshold of 0.5 MW set by CAISO and meeting CAISO's requirements to install onsite weather forecasting. The micro-grid developer is now using hydrogen to export its power. It has set up a bank of onsite electrolysers, which converts the excess electricity into hydrogen. This hydrogen is then used in fuel cell electric vehicles. When required, the hydrogen is also used to produce power using fuel cells (Forni, 2017).

Figure 9: Illustrative structure of the Surf 'N' Turf Initiative



Adapted from: Surf'n' Turf Initiative, 2018

Source: Surf 'N' Turf Initiative, n.d.

V. IMPLEMENTATION REQUIREMENTS: CHECKLIST

TECHNICAL REQUIREMENTS

Hardware:



- Electrolyser technology to produce hydrogen from renewable electricity
- Hydrogen fuel cells to convert hydrogen into electricity when required
- Conversion units to use renewable hydrogen and convert into other substitutes such as methane
- Hydrogen transport vessels such as ships and trucks
- Transport infrastructure (e.g. existing natural gas infrastructure)
- Storage facilities for hydrogen (in form of high-pressure or liquid hydrogen storage)

POLICIES NEEDED

· Recognise hydrogen's role in energy transition



- Promote use of hydrogen produced via electrolysis from renewable energy sources for the decarbonisation of the economy
- Adopt policies that encourage the use of renewable hydrogen in end-use sectors (for example, implement market pull regulations in transport sector, such as zero emission zones, emission standards etc)
- Allow hydrogen mixed with natural gas to be used in existing natural gas infrastructure by defining a remuneration mechanism to encourage renewable hydrogen injection into gas networks
- Develop appropriate mechanisms to price the emissions of greenhouse gases, which would encourage decarbonisation of the economy

REGULATORY REQUIREMENTS

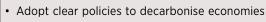
• Allow use of existing gas networks for transporting renewable hydrogen and set relevant standards, including safety standards (e.g. encourage blending of hydrogen with natural gas in appropriate proportions, harmonise blending limits)



- Provide the necessary incentives for hydrogen to offer flexibility services (e.g. exemption from taxes, levies and grid fees for electrolysers providing flexibility to the grid)
- Allow electrolysers to participate across the power sector (e.g. in some countries, only generators can access frequency containment reserves and frequency restoration reserves)

STAKEHOLDER ROLES AND RESPONSIBILITIES

Public sector:



- Encourage and fund pilot programmes to work as a test bed and for dissemination of results
- Promote innovations in reducing the cost of electrolysis



Private sector:

- Work together with the public sector on innovative projects
- Disseminate information about the contribution of renewable hydrogen to power sector transformation and VRE integration
- Develop new business models for the power sector and VRE integration

ABBREVIATIONS

CAPEX capital expenditure

CAISO California Independent System Operator

CO₂ carbon dioxide

EJ exajoule

FCH JU Fuel Cells and Hydrogen Joint Undertaking

GW gigawatt

h hour

HESC Hydrogen Energy Supply Chain

Hz hertz

kg kilogram

kW kilowatt

kWh kilowatt hour

MW megawatt

PEM proton exchange membrane

PV photovoltaic

P2H₂ power to hydrogen

R&D research and demonstration

RD&D research, development and demonstration

SMR steam methane reforming

SOE solid oxide electrolyser

VRE variable renewable energy

BIBLIOGRAPHY

Ainscough, C., D. Peterson and E. Miller (2014), *Hydrogen Production Cost from PEM Electrolysis*, US Department of Energy.

ARENA (2018), "Hydrogen to be trialled in NSW gas networks", Australian Renewable Energy Agency, https://arena.gov.au/news/hydrogen-to-be-trialled-in-nsw-gas-networks/.

Bertuccioli, L. et al. (2014), "Study on development of water electrolysis in the EU", Fuel Cells and Hydrogen Joint Undertaking.

BIG HIT (n.d.), *BIG HIT*, www.bighit.eu/about.

Bloomberg New Energy Finance (2017), "Japan's hydrogen goals need more than Panasonic fuel cells", https://about.bnef.com/blog/japans-hydrogen-goals-need-panasonic-fuel-cells/.

Brasington, L. (2018), "European utilities support UN Development Goals", Cleantech Group,

www.cleantech.com/european-utilities-support-un-development-goals/.

California Hydrogen Council (2015), "Power-to-Gas: The case for hydrogen", white paper.

CORFO (Chilean Solar Committee) (2018), "Opportunities for the development of a solar hydrogen industry in the Atacama and Antofagasta regions: Innovations for 100% renewable energy system", CORFO, Santiago, Chile.

Eichman, J. and F. Flores-Espino (2016), California Power-to-Gas and Power-to-Hydrogen Near-Term Business Case Evaluation, National Renewable Energy Laboratory.

Enel (2017), "Enel operates world's first 'plug and play' micro-grid powered by solar PV and hydrogen-based storage in Chile", www.enel.com/media/press/d/2017/05/enel-operates-worlds-first-plug-and-play-micro-grid-powered-by-solar-pv-and-hydrogen-based-storage-in-chile.

Energy Storage Association (2018), "Hydrogen energy storage", https://energystorage.org/why-energy-storage/technologies/hydrogen-energy-storage/.

ENGIE (2018), "The GRHYD demonstration project", www.engie.com/en/innovation-energy-transition/digital-control-energy-efficiency/power-to-gas/the-grhyd-demonstration-project.

European Commission (2018), "Hydrogen meeting future needs of low carbon manufacturing value chains", periodic reporting for Period 1 – H2Future, https://cordis.europa.eu/project/rcn/207465/reporting/en.

FCHEA (2019), "Japan fuel cell developments", Fuel Cell and Hydrogen Energy Association, www.fchea.org/in-transition/2019/3/11/japan-fuel-cell-developments.

FCH JU (2018), "Project REFHYNE", Fuel Cell and Hydrogen Joint Undertaking, <u>www.fch.europa.eu/project/clean-refinery-hydrogeneurope</u>.

FCH JU (2014), *Development of Water Electrolysis in the European Union*, Fuel Cell and Hydrogen Joint Undertaking.

Forni (2017), "Hydrogen in microgrids: Diverse business models begin to emerge", Navigant Research, www.navigantresearch.com/news-and-views/hydrogen-in-microgrids-diverse-business-models-begin-to-emerge.

Gardiner, M. (2014), *Hydrogen Energy Storage: Experimental Analysis and Modeling*, US Department of Energy.

Hydrogen Council (2017a), "How hydrogen empowers the energy transition", Hydrogen Council.

Hydrogen Council (2017b), "Hydrogen scaling up", Hydrogen Council.

Hydrogen Strategy Group (2018), *Hydrogen for Australia's Future*, Commonwealth of Australia.

H₂ live (2019), "Filling up with H₂ hydrogen mobility starts now", https://h2.live/en_accessed on 13 November 2018).

IEA (International Energy Agency) (2015), *Technology Roadmap*, Hydrogen and Fuel Cells, OECD/IEA, Paris.

IEA (2014), *Technology Roadmap*, *Energy Storage*, OECD/IEA, Paris, <u>www.iea.</u> <u>org/publications/freepublications/publication/</u> <u>TechnologyRoadmapEnergystorage.pdf</u>.

IRENA (2019a), "Innovation landscape for a renewable powered-future: Solutions to integrate variable renewables", International Renewable Energy Agency, Abu Dhabi, www.irena.org/publications/2019/Feb/Innovation-landscape-for-a-renewable-powered-future.

IRENA (2019b), "Global energy transformation: The REmap transition pathway", International Renewable Energy Agency, Abu Dhabi, www.irena.org/-/media/Files/IRENA/Agency/Publication/2019/Apr/IRENA_GET_REmap_pathway_2019.pdf.

IRENA (2018a), "Hydrogen from renewable power", International Renewable Energy Agency, Abu Dhabi, www.irena.org/-/media/Files/IRENA/Agency/Publication/2018/Sep/IRENA_Hydrogen_from_renewable_power_2018.pdf.

IRENA (2018b), "Global Energy Transformation: A Roadmap to 2050", International Renewable Energy Agency, Abu Dhabi, www.irena.org/-/media/Files/IRENA/Agency/Publication/2018/Apr/IRENA_Report_GET_2018.pdf.

Maroufmashat, A. and M. Fowler (2017), Transition of Future Energy System Infrastructure through Power-to-Gas Pathways, MDPI.

METI (2017), *Basic Hydrogen Strategy* (*Key Points*), Ministry of Economy, Trade and Industry, Tokyo.

NIB (2016), "Green hydrogen economy in the Northern Netherlands", Noordelijke Innovation Board, www.deingenieur.nl/uploads/media/5880bffadd9af/Green%20Hydrogen%20 Economy%20in%20Northern%20Netherlands.pdf.

NREL (2016), Energy Storage: Possibilities for Expanding Electric Grid Flexibility, National Renewable Energy Laboratory, www.nrel.gov/docs/fy16osti/64764.pdf.

NREL (2015), *Hydrogen Energy Storage: Grid and Transportation Services*, NREL.

NREL (2013), Blending Hydrogen into Natural Gas Pipeline Networks: A Review of Key Issues, NREL, www.energy.gov/sites/prod/files/2014/03/f11/blending_h2_nat_gas_pipeline.pdf.

NREL (2012), Potential for Distributed and Central Electrolysis to Provide Grid Support Services, NREL, www.nrel.gov/docs/fy12osti/54658.pdf.

Office of Energy Efficiency & Renewable Energy (2018), Hydrogen Production: Electrolysis,

US Department of Energy, <u>www.energy.gov/</u> eere/fuelcells/hydrogen-production-electrolysis.

Steinberger-Wilckens, R. et al. (2017), Extended Summary, in Steinberger-Wilckens, R. et al. (eds), The Role of Hydrogen and Fuel Cells in Delivering Energy Security for the UK, H2FC SUPERGEN, London, www.h2fcsupergen.com/wp-content/uploads/2015/08/IMPJ5213-H2FC-Supergen-Energy-Security-Extended-Summary-032017-WEB.pdf.

Surf 'N' Turf Initiative (n.d.), "Surf 'N' Turf Initiative", www.surfnturf.org.uk.

Tractebel, ENGIE and Hinicio (2017), Study on Early Business Cases for H_2 in Energy Storage and More Broadly Power to H_2 Applications, Fuel Cells and Hydrogen Joint Undertaking.







RENEWABLE POWER-TO-HYDROGEN INNOVATION LANDSCAPE BRIEF

