GLOBAL ENERGY TRANSFORMATION



2015

REmap Case 2050

BUILDINGS

Indicators for energy use in the Buildings sector

ACTIVITY



AAAA 2.2 billion

Total building stock floor area

Number of households



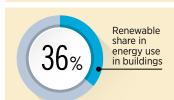
3.2 billion

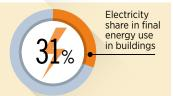


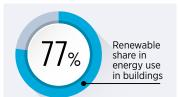
RENEWABLE ENERGY AND ELECTRIFICATION SHARES

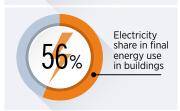


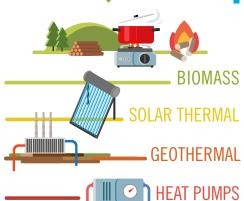
RENEWABLE ENERGY INDICATORS













568 million units cookstoves Modern cookstoves 48 million units 4 EJ/yr 622 million m²

Heat Collector

Heat

Heat Pumps

Traditional

6299 million m²

7.6 EJ/yr

867 million units

0

1.76 EJ/vr

253 million units

ENERGY RELATED CO₂ EMISSIONS



0.30 EJ/yr

20 million units

0.8Gt CO₂/yr

Avoided CO₂ emissions in 2050 compared to Reference Case:

Gt CO₂/yr

INVESTMENT

Total investments for decarbonisation for the period 2015-2050



STRANDED **ASSETS**

for the period 2015-2050

Delayed Policy Action

USD trillion

REmap Case 2050

USD trillion